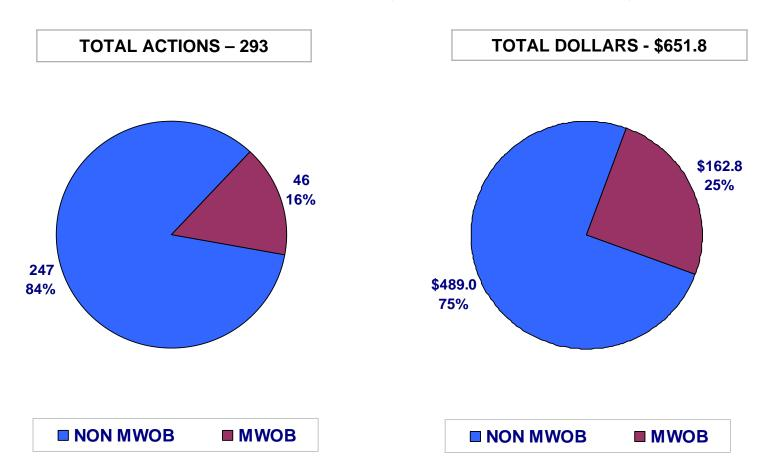
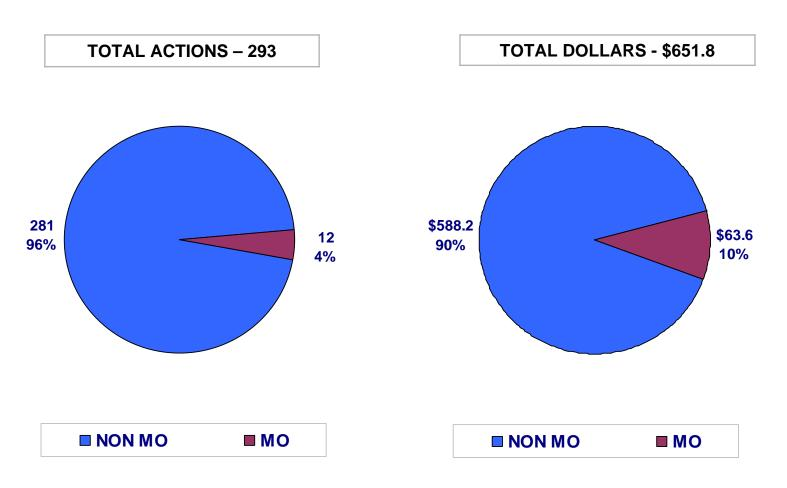
January 1 – December 31, 2008

#### MWOB PARTICIPATION (DOLLARS IN MILLIONS)



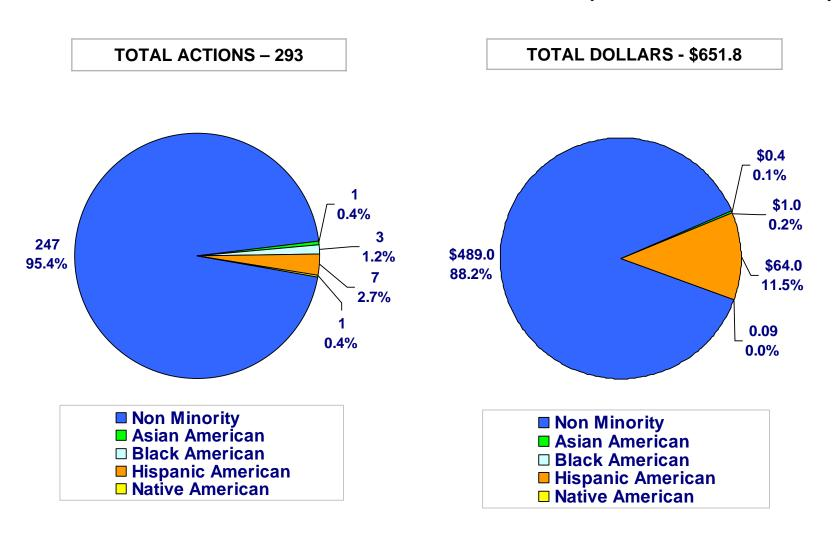
January 1 – December 31, 2008

#### MINORITY OWNED (MO) PARTICIPATION (DOLLARS IN MILLIONS)



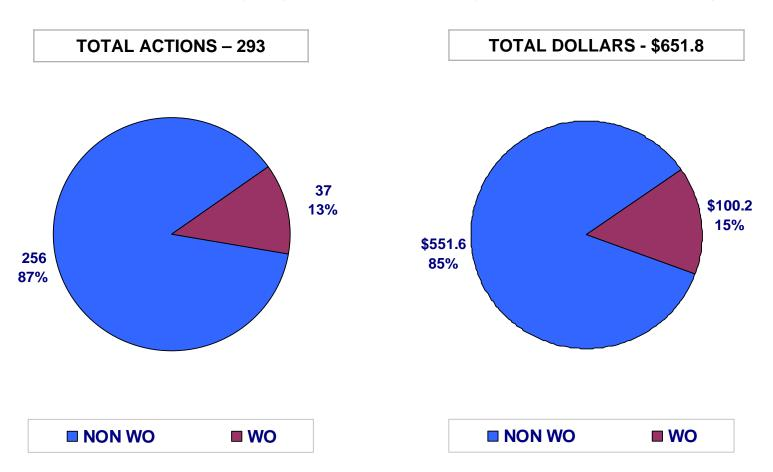
January 1 – December 31, 2008

#### MINORITY OWNED PARTICIPATION BY ETHNICITY (DOLLARS IN MILLIONS)



January 1 – December 31, 2008

#### WOMEN OWNED (WO) PARTICIPATION (DOLLARS IN MILLIONS)



2008 AWARDS - MWOB CONTRACTORS				
Contractor	Number of Awards	Total Dollar Value	Division	MWOB STATUS
MIR MITCHELL & COMPANY	9	\$70,115,176.64	DRR	WO
QUANTUM/G&A JOINT VENTURE	7	\$62,043,905.00	DRR	МО
FIRST FINANCIAL NETWORK	6	\$5,006,676.28	DRR	WO
IMPRIMIS GROUP INC	3	\$4,409,000.00	DRR	WO
DATA LISTING SERVICE	7	\$2,298,320.00	DRR	WO
WORLEY AUCTIONEERS	2	\$500,000.00	DRR	WO
PENTALPHA FUNDING LLC	2	\$415,000.00	DRR	WO
CASCADE ASSET MANAGEMENT	1	\$399,000.00	DRR	MO/WO
BOSTON MEDIA LLC	1	\$245,000.00	DSC	MO
DIANE GUERCIO	1	\$3,500.00	DRR	WO
MERIDIAN IMAGING SOLUTIONS	1	\$14,948,710.00	DOA	WO
BKM TOTAL OFFICE	1	\$768,780.00	DOA	WO
OHARE VAN LINES INC	1	\$675,000.00	DOA	WO
HOWROYD-WRIGHT EMPLOYMENT AGENCY	1	\$495,000.00	DOA	MO/WO
WINDWALKER CORPORATION	1	\$87,000.00	DOA	MO/WO
RLJ II-MH LOUISVILLE	1	\$285,000.00	DSC	МО
JASAR INC	1	\$100,000.00	DIR	WO
17 CONTRACTORS	46 AWARDS	\$162,795,067.92		
	Division	Dollars	Percentage	
	DRR	\$145,190,577.92	89.19%	
	DOA	\$16,974,490.00		
	DSC DIR	\$530,000.00 \$100,000.00		
	DIIX	\$162,795,067.92		